





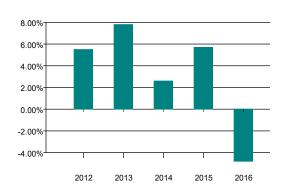
INDUSTRY: - Manufacturing - Dog and Cat Food Manufacturing

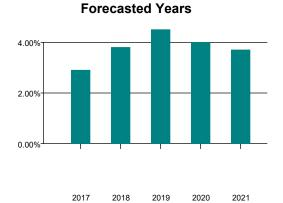
- NAICS Code: 311111

Database#: 2016.1

INDUSTRY REVENUE GROWTH

Historical Years

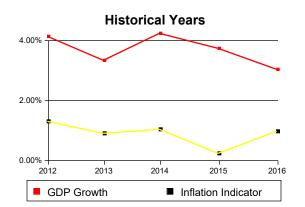




	Growth	
2012	5.5%	
2013	7.8%	
2014	2.6%	
2015	5.7%	
2016	-4.8%	

	Industry Growth	
2017	2.9%	
2018	3.8%	
2019	4.5%	
2020	4.0%	
2021	3.7%	

ECONOMIC INDICATORS



		Foreca	sted Year	's	
4.	00%				
2.	.00%				
0.	00%	2018	2019	2020	2021
	■ GDP (Growth	■ Infl	ation Indicate	or

	GDP GROWTH	Inflation Indicator
2012	4.1%	1.9%
2013	3.3%	1.3%
2014	4.2%	1.5%
2015	3.7%	0.3%
2016	3%	1.4%

GDP GROWTH	Inflation Indicator
4.5%	1.9%
4.4%	2.1%
4.9%	2.6%
4.8%	2.5%
4.3%	2.3%
	GROWTH 4.5% 4.4% 4.9% 4.8%







NAICS DESCRIPTION

311111-Dog and Cat Food Manufacturing

Dog and Cat Food Manufacturing

NOTES

Industry Revenue Growth

- Integra utilizes proprietary econometric models to deliver its industry specific sales growth data which is updated every six months. The sales growth rates are developed using: (1) an historical database derived from government and private sources and (2) macroeconomic forecasts of the U.S. economy provided by INFORUM, a leader in forecasting and modeling. Depending upon the level of detailed information available, aggregated sales growth rates may be applied to related industries.

GDP

- Gross Domestic Product (GDP) is a measure of the total production of goods and services in the U.S. economy. The GDP rates reflected in this analysis are provided as a way to evaluate or benchmark a specific industry's performance. The GDP forecast information is provided by INFORUM.

Inflation Indicator

 Inflation is calculated as the percentage change in the Personal Consumption Expenditure (PCE) Deflator. The PCE Deflator is an index of the prices of goods and services purchased by people resident in the United States. The Inflation Indicator information is provided by INFORUM.

Look For Integra's Complete Line of Financial Products



Summarized income statement, balance sheet & ratios for 3 years.



Detailed financial line items for 5 years including 60 performance ratios.



Provide company information and receive line by line comparison of a company against its peers.